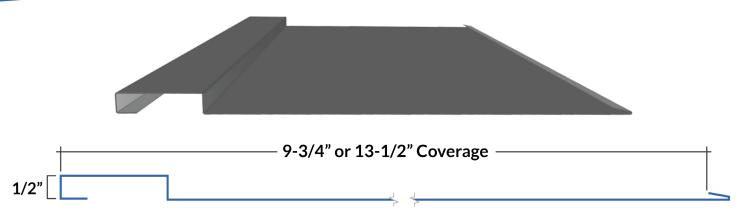
BOARD & BATTEN

Info Sheet





A Modern Take on A Classic Vertical Siding Profile

Similar to other popular cladding profiles, **Board & Batten** is a simple yet stylish cladding option for residential and commercial applications that offers a longer lifespan and more design possibilities for your projects.

Available in two coverages with a 2-1/4" wide batten at a depth of 1/2". The floating clip system offers easy installation with no exposed fasteners, ideal for thermal expansion and contraction.

Application: Wall

Panel Length: Up to 26'10" (minimum length: 62")

Available Gauge: 24

Available in 40+ Standard Colours & Specialty Finishes

Substrate: 1/2" standard plywood minimum

Note: Ordered in multiples of 3 & 4

Cutting charge applies on lengths from 24" to 62"

Recommended: Install over membrane and drainage mat

For 13-1/2" coverage, we recommend our *Specialty Series*

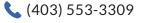
Realistic Woodgrains



Pair it with any of our *Woodgrain Finishes* to achieve the same warmth & aesthetic of wood siding but with all the benefits and strength of steel.








BOARD & BATTEN

Recommended Trims

Our trim codes will depend on your rib height/coverage of choice. Included on this sheet are the most commonly selected trims for this panel but *custom trims are available*. When selecting your trim, please ensure you indicate your gauge & colour of choice.







Have Questions?

Contact your Forma Steel Dealer for custom trim options, full trim lists, and measurements. Find a dealer near you on our website!



40+ Standard Colours & Specialty Finishes

To view swatches of your colour options, visit our website!



2-PIECE INSIDE CORNER

50IC & 50LF



Need Help Installing?

To view the full breakdown of instructions, including visual aids, please refer to our **Board & Batten Installation Guide** on our website.



